ASIAN CREDIT INVESTMENT RETURNS

CHIMAERA INDEX ADVISORS

BLOOMBERG: CHIM<go>

Asian Credit Investment Returns Annualised Returns I Month 3 Month YTD I Year 3 Year 5 Year 7 Year Since 3 Year 5 Year 7 Year 30/09/2005 31/10/2013 % % % % % % 30/09/2005 AGR % AGR % AGR % AGR % 2.17% Asian USD 6.89% 23.10% 182.31% Total Return 3.36% 3.33% 87.59% 101.26% 715% 23.05% 9 39% 9.03% **High Yield** Unhedged AUD 0.82% 0.53% 13.38% 16.78% 27.97% 98.24% 52.54% 62.44% 8.54% 14.66% 6.21% 6.18% AUD Hedge Performance AUD 1.52% 3.24% -7.67% -6.83% 3.21% 53.06% 29.89% 31.24% 1.05% 8.88% 3 80% 3.42% AUD Hedged Return 2.34% 151.30% AUD 3.77% 5.72% 9.94% 31.17% 82.43% 93.69% 9.44% 20.22% 8.96% 8.51% USD Total Return 1.51% 1.50% -0.34% 15.11% 78.31% 54.75% 60.85% Asian 0.54% 4.79% 6.05% 12.26% 6.43% Investmen 017% 1965% 2521% 29.83% Unhedged AUD -128% 936% 984% 25.84% 615% 4 60% 3 3 3 % 328% 29.89% AUD Hedge Performance AUD 1.52% 3.24% -7.67% -6.83% 3.21% 53.06% 31.24% 1.05% 8.88% 3.80% 3.42% AUD 1.69% 1.96% 1.69% 3.00% 22.86% 78.27% 55.73% 61.07% 7.08% 12.25% 6.07% AUD Hedged Return 6.52% Australian **UBS** Composite AUD -0.06% 0.37% 1.55% 1.93% 21.62% 36.99% 57.00% 64.19% 6.72% 6.49% 6.65% 6.32% Investment Grade Bond Index

		Weight %	Yield % (USD)	Est. Hedged Yield % (AUD)*	Duration (yrs)	Spread v UST. (bp)
Asian Credit Market Statistics	Asian Investment Grade Corporate	67.0%	4.31%	6.68%	5.00	229
	Asian High Yield Corporate	33.0%	7.58%	9.95%	4.32	529
	Blended IG/ HY Asian Corporate	100.0%	5.4%	7.8%	4.77	328

AUD

0.16%

1.05%

3.61%

4 58%

24.81%

45 46%

62 32%

70 53%

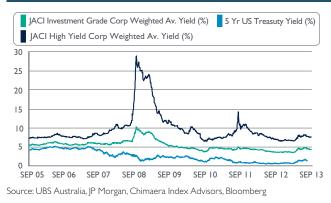
* USD Yield + USD/ AUD 12mth forward pickup

UBS Australian

Credit Index

Source: UBS Australia, JP Morgan, Chimaera Index Advisors, Bloomberg

Asian Corporate Yields vs US Treasuries (USD)



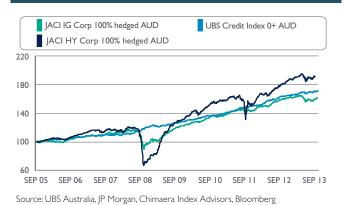
UBS 0+ Credit Index vs Asian Credit Indices (% returns - AUD Hedged)

7 64%

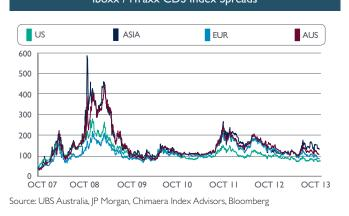
7 78%

7 16%

6.82%



iboxx / iTraxx CDS Index Spreads



This publication has been prepared by the Chimaera Index Advisors. It is general information only and is not intended to provide you with financial advice or take into account your objectives, financial situation or needs. To the extent permitted by law, no liability is accepted for any loss or damage as a result of any reliance on this information. Further information can be obtained by visiting www.chimaeraindexseries.com.

Melbourne Telephone: +61 3 8614 8400 Facsimile: +61 3 8614 8410 Hong Kong Telephone: +852 2166 9500 Facsimile: +852 2166 9510 Singapore Telephone: +65 6594 3800 Facsimile: +65 6594 3810



October 2013